SECURITY

SUBMERSIBLE DRAINAGE PUMPS





Clear water



Domestic use



Civil use



PERFORMANCE RANGE

- Flow rate up to **300 l/min** (18 m³/h)
- Head up to 26 m

APPLICATION LIMITS

- 5 m maximum immersion depth (with a sufficiently long power cable)
- Maximum liquid temperature +40 °C
- Passage of suspended solids up to Ø 10 mm
- Suction down to 17 mm above ground level
- Minimum immersion depth for continuous service: 220 mm

CONSTRUCTION AND SAFETY STANDARDS

The pumps are complete with:

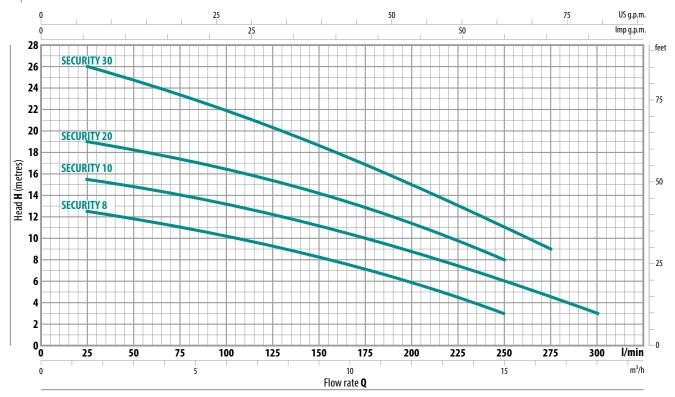
- power cable
- float switch for single-phase versions

EN 60335-1 EN 60034-1 IEC 60335-1 IEC 60034-1 CEI 61-150 CEI 2-3

 ϵ

CHARACTERISTIC CURVES AND PERFORMANCE DATA

| 50 Hz | n= 2900 min⁻¹



MC	DDEL	POWE	R (P2)	m³/h	0	1.5	3.0	4.5	6.0	7.5	9.0	10.5	12.0	13.2	15.0	16.5	18.0
Single-phase	Three-phase	kW	HP	l/min	0	25	50	75	100	125	150	175	200	220	250	275	300
SECURITY 8M	SECURITY 8	0.55	0.75	H metres	13	12.5	12	11	10	9	8	7	6	4.7	3		
SECURITY 10M	SECURITY 10	0.75	1		16	15.5	15	14	13.2	12.2	11.2	10	8.8	7.8	6	4.5	3
SECURITY 20M	SECURITY 20	0.75	1		20	19	18.5	17.5	16.5	15.5	14.3	13	11.5	10	8		
SECURITY 30M	SECURITY 30	1.1	1.5		26	26	25	23.5	22	20.5	18.7	17	15	13.5	11	9	

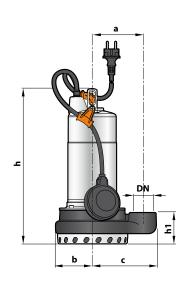
INSTALLATION AND USE

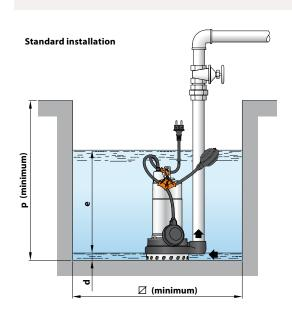
Designed for draining clear or slightly dirty water, the SECURITY series pumps are recommended for domestic, civil and professional applications for draining flooded interiors such as basements and garages, for emptying swimming pools and tanks, for disposal of waste water which is not filthy.

These pumps distinguish themselves for their reliability, which can be best appreciated under automatic operating conditions in fixed installations.

CONSTRUCTION CHAR	ACTERISTICS			
PUMP BODY	Cast iron with an Epoxy Electro Coating treatment, with threaded port in compliance with ISO 228/1			
IMPELLER	Technopolymer open type			
MOTOR SHAFT	Stainless steel AISI 431			
SHAFT WITH DOUBLE MECHANICAL SEAL	Motor side: Silicon carbide - Graphite - NBR			
SEPARATED BY AN OIL CHAMBER	Pump side: Silicon carbide - Silicon carbide - NBR			
POWER CABLE	H07 RN-F type 5 m long power cable (10 m for SECURITY 30) (with Schuko plug for single-phase versions only)			

DIMENSIONS AND WEIGHT





MODEL PORT		DIMENSIONS mm							kg				
Single-phase	Three-phase	DN	a	b	С	h	h1	d	е	р		1~	3~
SECURITY 8M	SECURITY 8	11/2" 11!		85	85 147	340	72	17	variable	500	500	12.0	11.7
SECURITY 10M	SECURITY 10		115									13.1	12.0
SECURITY 20M	SECURITY 20		115									13.1	12.0
SECURITY 30M	SECURITY 30			93		355	84					15.1	14.1

ABSORPTION

MODEL	VOLTAGE						
Single-phase	230 V	240 V	110 V				
SECURITY 8M	3.2 A	3.1 A	6.4 A				
SECURITY 10M	4.7 A	4.5 A	9.4 A				
SECURITY 20M	5.7 A	5.5 A	11.4 A				
SECURITY 30M	7.2 A	6.9 A	-				

MODEL	VOLTAGE						
Three-phase	230 V	400 V	240 V	415 V			
SECURITY 8	2.8 A	1.6 A	2.7 A	1.55 A			
SECURITY 10	3.5 A	2.0 A	3.4 A	1.95 A			
SECURITY 20	4.2 A	2.4 A	4.0 A	2.3 A			
SECURITY 30	5.2 A	3.0 A	5.0 A	2.9 A			

PALLETIZATION

МО	DEL	GROUPAGE	CONTAINER		
Single-phase	Three-phase	n. pumps	n. pumps		
SECURITY 8M	SECURITY 8	60	80		
SECURITY 10M	SECURITY 10	60	80		
SECURITY 20M	SECURITY 20	60	80		
SECURITY 30M	SECURITY 30	60	80		